

IR Transmission Series

User Manual

Model: IEC-0001E-05

IR Emitter with Bare ends tinned E



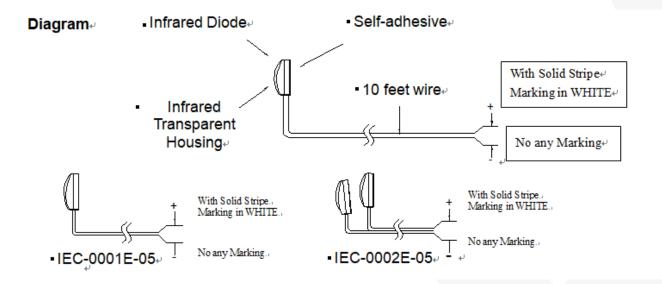
Introduction

IEC-0001E-05 is a single IR emitter..

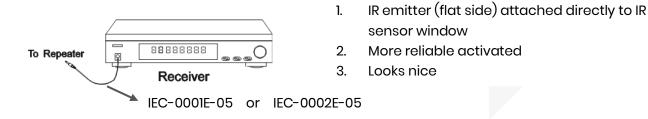
Features

• Cable length 300cm...

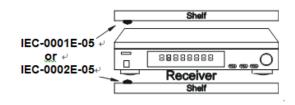
Installation View



Standard installation

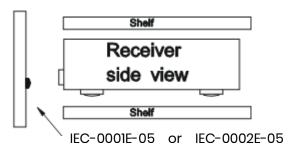


Attach IR emitter at inside of shelf



- 1. Attach IR emitter on above or below of the IR window
- 2. Less reliable activated

Cabinet With door Installation



- 1. IR emitter is attached to rack door,round shape side facing the IR window
- 2. Less reliable activated

Note

- 1. Make sure mounting surface are clean and dry for fixed well
- 2. You cannot connect the IR emitter directly to a power supplies or battery

Specification

ITEM NO.	IEC-0001E-05
Support	
Reception Angle	±45°
Ports & Interfaces	
Connector	1 x Strip and Tin End
Physical Characteristics	
Cable Length	3M

